



Reflex | Gas Fires

Ambience beyond expectation

The Reflex 75T couples advanced technology with ultra-lifelike logs to create a truly stunning gas flame effect that is almost indistinguishable from a real woodburning fire.

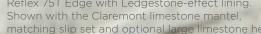
Offering the ultimate in gas fire realism, the Reflex's versatile styling options ensure it can be tailored to suit your home.



Reflex 75T Evoke Steel with Graphite front, Graphite rear and Black Glass lining. Cover: Reflex 75T Icon XS with Brick-effect lining.







Reflex 75T Edge with Ledgestone-effect lining. Shown with the Claremont limestone mantel, matching slip set and optional large limestone hearth.



Peace of Mind

Quality and Innovation of the Highest Standard

When you choose Gazco, quality and innovative technology are assured. From traditional models to contemporary designs, Gazco is committed to creating the ultimate flame-effect gas and electric fires. Our research and development laboratories are amongst the most advanced in the world, ensuring that the very latest innovations are incorporated into our appliances. Gazco is an ISO9001 accredited company.

Our rigorous quality control system ensures that all our appliances comply with British safety standards as well as stringent European regulations. All fires in this brochure are CE marked. This means they have been independently tested to exacting European standards for safety as well as both heating efficiency and emissions.

Five Year Extended Warranty

Your Gazco Expert Retailer will provide you with a Two Year Warranty for your new Reflex gas fire. This can be extended to a Five Year Warranty by registering your fire with Gazco.

Please note, these warranties exclude certain consumable parts. Fires purchased outside of Gazco's Expert Retailer Network will carry a standard one year non-extendable warranty. Full warranty terms and conditions are available to view at www.gazco.com.



Expert Retailer Network

We take great care to ensure that our fires are designed, tested and manufactured to the highest possible quality and safety standards. We are equally careful to make certain they are sold and installed correctly so you can enjoy years of pleasure from your fire.

Our products are only available from experienced, independent retailers who will be happy to show you a selection of models locally in their showrooms, often fully operational. These independent retailers will discuss your individual requirements both technical (such as sizing the heat output to your room and advising on your flue type) and design, and ensure that you select the most appropriate product for your home.

Our experienced retailers will also be able to advise on, or assist with, the installation process as well as help provide any aftersales support and servicing your appliance may require in the future. Whilst we encourage our retailers to promote fireplace products and their outlets via the internet, we do not believe suitable levels of customer care and satisfaction can be obtained from purchasing the product only online and we would strongly recommend that you consider this when undertaking your research and making a purchasing decision.

Furthermore, please be aware that we do not offer technical support (beyond our statutory responsibilities) to products bought via nationwide online sales, where this support would normally be offered by one of our qualified, independent retailers.

Enchanting Effects

The Reflex 75T combines three dynamic features to create captivating flame visuals that reach new levels of realism.



gazco.com/reflex

Stunning Flames

The very heart of the Reflex's design, the flame visuals have been crafted to mimic a real woodburning fire. Featuring three carefully positioned dual burners, flames dance and flow amongst the logs and can be set to either front only or front and rear flames, with either setting independently adjustable and infinitely variable. Whether you're in the mood for a lazy fire or a dramatic blaze, you can choose the atmosphere you desire. Ensuring a crystalclear flame view, the Reflex features non-reflective glass for a flawless, open-fire aesthetic.

Ultra-realistic Log-effects

The natural beauty of burning wood logs is one of the most charming elements of a wood fire. Expert crafting techniques combined with cutting-edge technology makes the Reflex's log-effect fuel bed indiscernible from natural logs – ensuring every minute detail of the wood's texture and grain is captured. Concealing the innovative dual burner system, the ultra-realistic log-effect ensures the Reflex creates an eye-catching centrepiece.

EmberLight LED Bed

Encouraging intimate conversation and quiet reflection, a glowing hearth bathes the room in a relaxing ambience and soft warmth. The Reflex features an innovative EmberLight bed that combines LED lighting with glass embereffects, creating an



immersive display which can be experienced with or without the flames - letting you enjoy the Reflex's glow all year round.

Reflex 75T Key Features



- Up to 8.6kW heat output
- 75% efficiency
- LED lighting effects
- Non-reflective glass for crystal-clear flame view
- Various frame and lining options
- Harmony¹⁰ Programmable Thermostatic Remote Control
- Natural Gas or LPG
- Conventional flue fire

Gazco Harmony¹⁰ Control System



Gazco's Harmony¹⁰ control system lets you ignite, extinguish or adjust the height and heat of both the front and rear flames. You can also use the handset to activate the Reflex's LED EmberLight bed feature. For complete convenience, this advanced control allows the Reflex to thermostatically maintain a specific room temperature, or program the fire to a daily or weekly schedule to suit your lifestyle. Key functions include:

HARMONY¹⁰

- Ignite/extinguish flames
- Room Thermostat
- Daily / Weekly schedule
- Front and rear flames
- Flame height
- EmberLight LED bed (with or without flames)



Styling to Suit

With a wealth of styling options to choose from, the Reflex lets you tailor your fire to your home

Lining Options

The backdrop to the stunning flames, the Reflex's lining options let you choose the style of your fire and the atmosphere it will create.

Each lining option offers an entirely different aesthetic, from the depth-enhancing Black Glass to the natural Ledgestone-effect; you can easily create a contemporary or traditional fireplace to suit your décor.

Frame Options

Each Reflex fire is ready for a frameless hole-in-the-wall, 'Edge' installation, but can be enhanced with any one of the distinctive frames for further styling possibilities. Reflex frames range from luxurious glass to sophisticated steel in a variety of designs and styles.

As well as the contemporary frame choices, the Reflex can also be combined with a number of elegant stone mantels, allowing you to create a beautiful, traditional fireplace with all the benefits of a cutting edge gas-fire.



Brick-effect



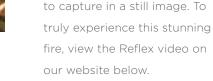
Black Reeded













See the Reflex Burning

The Reflex's spectacular flame visuals are impossible



Ledgestone-effect

Fluted Vermiculite

Edge

For pure, effortless style, the Reflex 75T can be installed as the Edge. Seamlessly integrating with your interior, the stunning flame visuals and lifelike logs take centre stage for a breathtaking focal point.



Dimensions

Width - 797mm Height - 711mm

Stone Mantels

See pages 20-23





gazco.com/reflex



Reflex 75T - Edge







Evoke Steel

Prominence and definition make the Evoke Steel a natural choice for adding additional presence to the Reflex 75T. For further styling possibilities the front section of the frame can be selected in Graphite, Metallic Red, Metallic Bronze or Ivory finishes.

Dimensions

Width - 1117mm Height - 1034mm Depth - 42mm

Front Finish Graphite

Metallic Red Metallic Bronze Ivory

Rear Finish Graphite





Evoke Glass

The contemporary Evoke Glass frame layers different materials to create a sophisticated, eye-catching surround. Choose from a White or Black glass front and either a Graphite, Metallic Red, Metallic Bronze or Ivory steel rear.



Dimensions

Width - 1117mm Height - 1034mm Depth - 42mm

Front Finish

Black Glass White Glass

Rear Finish

Graphite Metallic Red Metallic Bronze Ivory



gazco.com/reflex









Icon XS

The Icon XS frame adds a luxurious, contemporary finish, surrounding the fire with highly reflective black glass and clean lines. Contrasting starkly with the glow of the flames, this frame choice enhances any interior with its chic, minimalist styling.



Dimensions Width - 1089mm

Height - 1015mm Depth - 17mm

Finish

Black Glass



Verve XS

A contemporary frame choice with unmistakable flair, the Reflex 75T Verve XS makes a statement wherever it is installed. Featuring a subtly curving exterior that can be finished in Graphite or a choice of supplementary colours, this designer frame adds further impact to the Reflex's stunning flame visuals.



Dimensions

Width - 1202mm Height - 1005mm Depth - 57mm

Finish

Graphite Metallic Red Metallic Bronze Ivory





Reflex 75T - Verve XS





Stone Mantels

The versatile Reflex 75T Edge can be combined with any one of Gazco's six stone mantels, matching slip sets and optional hearths for a traditional fireplace aesthetic. Choose from either Limestone or Antique White Marble for an elegant and inspiring centreplace.



Victorian Corbel

Claremont



(page 20



Georgian Roundel



Sandringham

(page 8)



Cavendish Bolection (pag



Grafton

(rear cover)

All mantels are shown with matching slip sets and optional hearths. See page 25 for more information.

Stone Mantels (continued)

Gazco's collection of high-quality limestone and antique white marble mantels enhance the Reflex 75T Edge with their beautiful and natural features. Each piece is truly unique, with naturally occurring veining, subtle tonal differences and even small fossils present in the limestone.



Reflex 75T Edge with Ledgestone-effect lining. Shown with Cavendish Bolection limestone mantel and matching slip set. Top right: Victorian Corbel antique white marble mantel detail. Bottom Right: Sandringham natural limestone mantel detail.



Coloured Frame Options

Gazco offer three supplementary colour options specifically designed to complement the stylish, contemporary form of many of our Reflex frames. Whether to enliven your living room or brighten your interior space, these vibrant colours are sure to catch the eye and bring a wow factor to your home.





Evoke Glass (Black Glass)





Black Glass front and Graphite rear

Evoke Glass (White Glass)




White Glass front and Graphite rear

Evoke Steel



Graphite front and rear

Verve XS



Graphite

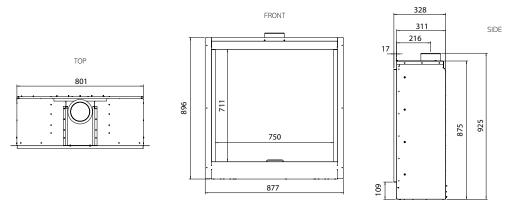


Reflex 75T Fires

FIRE INFORMATION

191-029Conventional flueNat. GasLogs11.5kW8.6kW75%Black Reeded191-412Conventional flueLPGLogs11.5kW8.6kW75%Black Reeded191-033Conventional flueNat. GasLogs11.5kW8.6kW75%Fluted Vermiculite191-424Conventional flueLPGLogs11.5kW8.6kW75%Fluted Vermiculite191-424Conventional flueLPGLogs11.5kW8.6kW75%Fluted Vermiculite191-435Conventional flueNat. GasLogs11.5kW8.6kW75%Brick-effect191-622Conventional flueLPGLogs11.5kW8.6kW75%Black Glass191-459Conventional flueLPGLogs11.5kW8.6kW75%Black Glass191-612Conventional flueNat. GasLogs11.5kW8.6kW75%Black Glass191-62Conventional flueNat. GasLogs11.5kW8.6kW75%Black Glass191-612Conventional flueLPGLogs11.5kW8.6kW75%Ledgestone-effect191-651Conventional flueNat. GasLogs11.5kW8.6kW75%Ledgestone-effect191-651Conventional flueNat. GasLogs11.5kW8.6kW75%Ledgestone-effect	Product Code	Flue Type	Gas Type	Fuel Effect	Heat Input	Heat Output	Efficiency	Lining
191-033Conventional flueNat. GasLogs11.5kW8.6kW75%Fluted Vermiculite191-424Conventional flueLPGLogs11.5kW8.6kW75%Fluted Vermiculite191-425Conventional flueNat. GasLogs11.5kW8.6kW75%Fluted Vermiculite191-435Conventional flueLPGLogs11.5kW8.6kW75%Brick-effect191-435Conventional flueLPGLogs11.5kW8.6kW75%Brick-effect191-622Conventional flueNat. GasLogs11.5kW8.6kW75%Black Glass191-459Conventional flueLPGLogs11.5kW8.6kW75%Black Glass191-051Conventional flueNat. GasLogs11.5kW8.6kW75%Logestone-effect	191-029	Conventional flue	Nat. Gas	Logs	11.5kW	8.6kW	75%	Black Reeded
191-424Conventional flueLPGLogs11.5kW8.6kW75%Fluted Vermiculite191-045Conventional flueNat. GasLogs11.5kW8.6kW75%Brick-effect191-435Conventional flueLPGLogs11.5kW8.6kW75%Brick-effect191-062Conventional flueNat. GasLogs11.5kW8.6kW75%Black Glass191-459Conventional flueLPGLogs11.5kW8.6kW75%Black Glass191-051Conventional flueNat. GasLogs11.5kW8.6kW75%Ledgestone-effect	191-412	Conventional flue	LPG	Logs	11.5kW	8.6kW	75%	Black Reeded
191-045Conventional flueNat. GasLogs11.5kW8.6kW75%Brick-effect191-435Conventional flueLPGLogs11.5kW8.6kW75%Brick-effect191-062Conventional flueNat. GasLogs11.5kW8.6kW75%Black Glass191-459Conventional flueLPGLogs11.5kW8.6kW75%Black Glass191-051Conventional flueNat. GasLogs11.5kW8.6kW75%Black Glass	191-033	Conventional flue	Nat. Gas	Logs	11.5kW	8.6kW	75%	Fluted Vermiculite
191-435Conventional flueLPGLogs11.5kW8.6kW75%Brick-effect191-062Conventional flueNat. GasLogs11.5kW8.6kW75%Black Glass191-459Conventional flueLPGLogs11.5kW8.6kW75%Black Glass191-051Conventional flueNat. GasLogs11.5kW8.6kW75%Ledgestone-effect	191-424	Conventional flue	LPG	Logs	11.5kW	8.6kW	75%	Fluted Vermiculite
191-062 Conventional flue Nat. Gas Logs 11.5kW 8.6kW 75% Black Glass 191-459 Conventional flue LPG Logs 11.5kW 8.6kW 75% Black Glass 191-051 Conventional flue Nat. Gas Logs 11.5kW 8.6kW 75% Black Glass	191-045	Conventional flue	Nat. Gas	Logs	11.5kW	8.6kW	75%	Brick-effect
191-459Conventional flueLPGLogs11.5kW8.6kW75%Black Glass191-051Conventional flueNat. GasLogs11.5kW8.6kW75%Ledgestone-effect	191-435	Conventional flue	LPG	Logs	11.5kW	8.6kW	75%	Brick-effect
191-051 Conventional flue Nat. Gas Logs 11.5kW 8.6kW 75% Ledgestone-effect	191-062	Conventional flue	Nat. Gas	Logs	11.5kW	8.6kW	75%	Black Glass
	191-459	Conventional flue	LPG	Logs	11.5kW	8.6kW	75%	Black Glass
	191-051	Conventional flue	Nat. Gas	Logs	11.5kW	8.6kW	75%	Ledgestone-effect
191-448 Conventional flue LPG Logs II.5kW 8.6kW /5% Ledgestone-effect	191-448	Conventional flue	LPG	Logs	11.5kW	8.6kW	75%	Ledgestone-effect

REFLEX 75T DIMENSIONS (MM)



REFLEX 75T FRAME INFORMATION

			Fram	Frame Size (mm)			
Product Code	Description	Frame Finish	W	h	d		
934-213	Verve XS*	Graphite	1202	1005	57		
934-245	Evoke Glass*	Black Glass front & Graphite rear	1117	1034	42		
934-264	Evoke Glass*	White Glass front & Graphite rear	1117	1034	42		
934-281	Evoke Steel*	Graphite front & rear	1117	1034	42		
934-371	Icon XS	Black Glass	1089	1015	17		

* A choice of 3 colours is available to choose from on these frames. They are: Metallic Red, Metallic Bronze & Ivory. Please use the product code provided with the following suffix for your choice of colour: Metallic Red (RD), Metallic Bronze (BZ) & Ivory (IV) - for example: Reflex 75T Evoke Glass with Black Glass front and Metallic Red rear = 934-245RD.

Reflex 75T Stone Mantels

STONE MANTEL INFORMATION

Product Code	Description	Frame Finish	W	h	d
9002CLWM	Claremont (requires slip set)	Antique White Marble	1555	1143	190
9002CLTL	Claremont (requires slip set)	Limestone	1555	1143	190
9000CAWM	Cavendish Bolection (requires slip set)	Antique White Marble	1460	1320	207
9000CATL	Cavendish Bolection (requires slip set)	Limestone	1460	1320	207
9001GEWM	Georgian Roundel (requires slip set)	Antique White Marble	1460	1082	200
9001GETL	Georgian Roundel (requires slip set)	Limestone	1460	1082	200
9003GRWM	Grafton (requires slip set)	Antique White Marble	1415	1165	105
9003GRTL	Grafton (requires slip set)	Limestone	1415	1165	105
9004VIWM	Victorian Corbel (requires slip set)	Antique White Marble	1525	1170	250
9004VITL	Victorian Corbel (requires slip set)	Limestone	1525	1170	250
9005SAWM	Sandringham (requires slip set)	Antique White Marble	1550	1220	227
9005SATL	Sandringham (requires slip set)	Limestone	1550	1220	227

REFLEX 75T SLIP SETS INFORMATION

Slip sets are reqired to install the Reflex 75T with any of Gazco's six stone mantels.

934-790	Slip set for Reflex 75T Stone Mantel	Antique White Marble	N/A	N/A	N/A
934-121	Slip set for Reflex 75T Stone Mantel	Limestone	N/A	N/A	N/A

REFLEX 75T HEARTH INFORMATION

934-241	Small Hearth for Stone Mantel	Antique White Marble	1524	53	228
934-193	Small Hearth for Stone Mantel	Limestone	1524	53	228
934-489	Large Hearth for Stone Mantel	Antique White Marble	1625	53	457
934-351	Large Hearth for Stone Mantel	Limestone	1625	53	457

INSTALLATION AND SAFETY

Gazco gas fires must be fitted by a qualified gas installer (Gas Safe registered in the United Kingdom or Bord Gáis registered in the Republic of Ireland) who should also verify the proposed site conditions are fully suitable for the product selected. Complete installation instructions for many models can be obtained prior to purchase by viewing or downloading them from **www.gazco.com**. Please note that all parts of these fires, particularly the glass panel in the door, become extremely hot during operation and can result in serious injury and burns if touched. It is therefore recommended that a fireguard complying with BS 8423:2002 is used in the presence of young children, the elderly or infirm.

The information on this page is to assist you in your choice of a suitable Gazco fire. This is not intended to be all the information required to install your fire. This can be obtained from your local Gazco retailer or you can download the full installation instructions from the Gazco website at **www.gazco.com**.

Also available from Gazco

Alongside the Reflex 75T, Gazco offers the stunning Studio, Riva2 & Eclipse gas fire ranges. Featuring a selection of fuel-effects, linings, & frame options, these versatile fires create a captivating centrepiece which can be styled to suit your interior.

In addition to inset fires, Gazco also offers a number of gas stoves in both traditional and contemporary styles. Available in a choice of sizes and heat outputs, these cutting edge stoves feature realistic fuel-beds and superb flame visuals.

To see the full range of Gazco stoves and fires, visit www.gazco.com.



Riva2 500 Evoke Steel with Graphite front, Graphite rear and Black Glass lining.

Huntingdon 40 Gas with Clear Door.

Also available from Gazco







Reflex 75T Edge with Brick-effect lining. Shown with Grafton antique white marble mantel, matching slip set and optional small antique white marble hearth.

Gazco Limited

Osprey Road, Sowton Industrial Estate, Exeter, Devon, England EX2 7JG Tel: 01392 261999 • Fax: 01392 444148 • E-mail: info@gazco.com • www.gazco.com A member of the Stovax Group Paper sourced from sustainable forests and printed using vegetable based inks

Gazco gratefully acknowledges the assistance of the following companies with photographic settings:

Furnishings and Ornaments: www.furniturevillage.co.uk; www.lauraashley.com; www.faginsantiques.com; www.theorangetree.co.uk; www.habitat.co.uk; www.gardisson.com; www.habitat.co.uk; www.stora.com • Wood flooring: www.beechbros.co.uk • Tiles & Stone floors: www.originalstyle.com • Televisions: www.heavitreeradio.co.uk Plants: www.stbridgetnurseries.co.uk • Paintings: www.easyart.com



To view & download our complete range of brochures, simply scan this code or visit www.gazco.com

Your Gazco stockist:	£2.00

© Copyright Gazco Ltd 2016 E & O E Ref: REFLEXBRO1116